

HIGH HEAD SR















Industrial A



Agriculture



HEAVY DUTY

Automatic self-priming single stage end suction pump

SOLIDS HANDLING

Large solids capacity while maintaining hydraulic efficiencies

CORROSION RESISTANT

Stainless steel 316 (CF8M) internals as standard

DESIGN DETAILS

Auto self priming, centrifugal single stage, end suction, 4 vane open impeller

PRODUCT SPECIFICATIONS			
Suction Flange	200mm [8"]		
Delivery Flange	200mm [8"]		
Solids Handling	55mm [2.17"]		
Maximum Head	125m [410ft]		
Maximum Flow	270L/sec [4,280 USgal/min]		
Engine Type	CAT-C13		
Engine Adaptor	SAE #1		
Shaft Diameter*	69.8mm [2.75"]		
Fuel Rate @ BEP 2,000rpm**	71.6L/hr [18.91 USgal/hr]		
Fuel Rate @ BEP 1,600rpm**	37L/hr [9.77 USgal/hr]		
Fuel Tank Capacity	1,400L [370 USgal]		

*	The nominated shaft diameter is the critical working diameter of the shaft, used for calculation of
	the shaft stiffness ratio L3/D4

^{**} Based on standard engine brake specific fuel consumption.

STANDARD RANGE (SR) INCLUSIONS

- Galvanised steel, two-point lifting frame.
- Manual diesel fuel fill (lockable).
- Pump and engine control panel with emergency stop as standard.
- Heavy duty battery, complete with battery box enclosure.
- Vacuum (suction inlet) and Pressure (discharge outlet) gauges.
- Pump operating range sign for optimum pump life and reliability.
- Galvanised steel sled, complete with tyne pockets and tie down points for transportation..

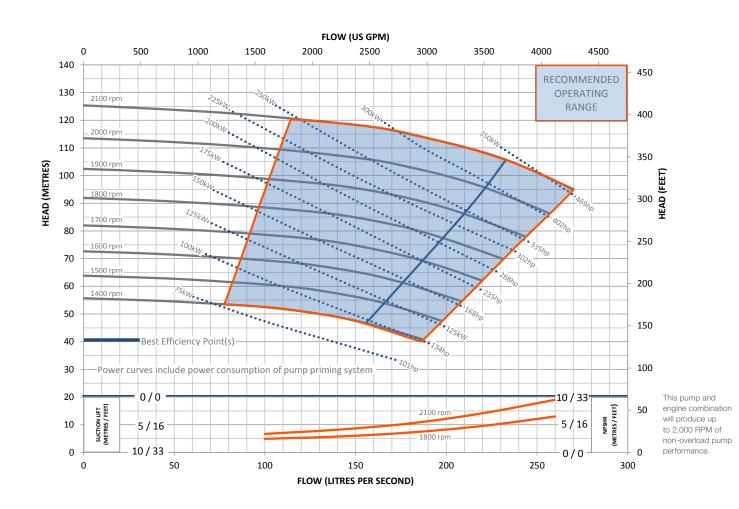
MATERIALS OF CONSTRUCTION							
PART	MATERIAL	MATERIAL STANDARDS					
PARI	WATERIAL	GRADE	AS	GRADE	ASTM		
Tee Piece	SG Iron	400/12	1831	65-45-12	A536		
Pump Casing (Volute)	SG Iron	400/12	1831	65-45-12	A536		
Front Wear Plate	Stainless	316/H6B	2074	CF8M	A351		
Impeller	Stainless	316/H6B	2074	CF8M	A351		
Rear Wear Plate	Stainless	316/H6B	2074	CF8M	A351		
Pump Shaft	Stainless	431	2074	98b-431	A276		
Bearing Bracket	SG Iron	400/12	1831	65-45-12	A536		
Bearing Covers	SG Iron	400/12	1831	65-45-12	A536		
Bearing Covers	SG Iron	400/12	1831	65-45-12	A536		
Mechanical Seal [†]	Multi-spring balanced cartridge type						

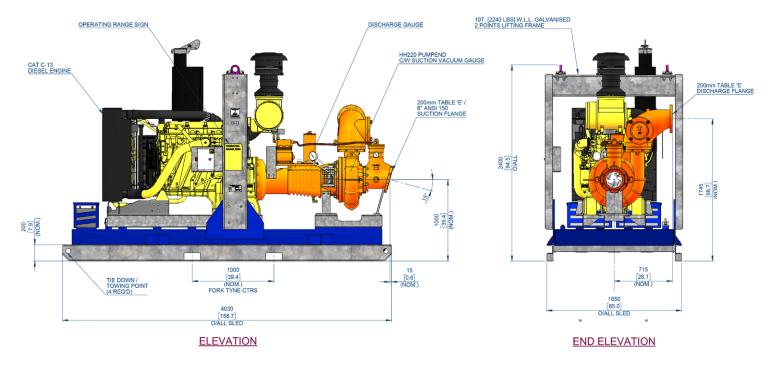
[†] Multi-spring balanced double hard faced cartridge type mechanical seal complete with oil lubrication and pumping ring. Seal faces are silicon carbide vs. tungsten carbide.

OPTIONAL EXTRAS

Please contact us to discuss these options:

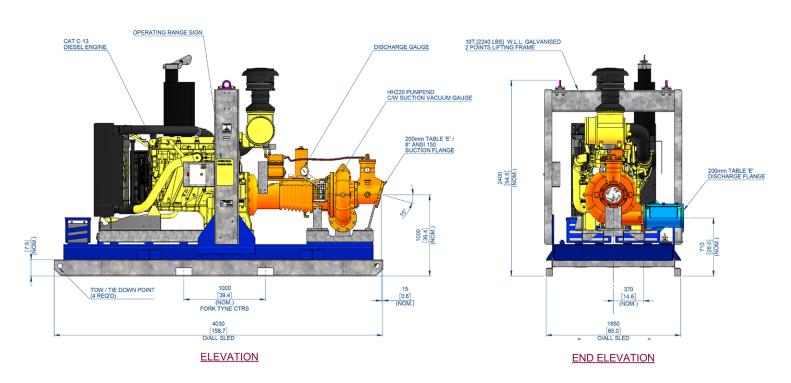
- Additional operational, mobility and safety extras such as: suction and discharge couplings, strainers, battery isolators, heavy duty sleds and trailers. These can all be selected and fitted to our Standard Range (SR) pump units.
- Our SR build configuration uses CAT diesel engines, however, alternative engine brands are available upon request.
- Other pump materials of construction are also available upon request: full 316 stainless steel, CD4MCU, chromium steel, SAF 2205 and SAF 2507.





TOP DISCHARGE

DRY: 4,220kg [9,303 lb] WET: 5,380kg [11,861 lb]



UNDERSLUNG

DRY: 4,071kg [8,975 lb]

WET: 5,232kg [11,534 lb]

Note: Final weight and dimensions will depend on completed specifications and options, subject to manufacturing tolerances. All the information in this document is substantially correct at the time of creation and may be altered at the manufacturer's sole discretion. Any quotes and related material provided supersedes the contents hereof.