



Sykes CP150-285-AR Perkins 1104D-44TA



CONTRACTOR PUMP AR STACKABLE

HEAVY DUTY

Automatic selfpriming single stage end suction pump

SOLIDS HANDLING

Large solids capacity while maintaining hydraulic efficiencies

CORROSION RESISTANT

Stainless steel 316 (CF8M) internals as standard.







Sewage & Mining & Waste Water Quarries



Rental











Agriculture

Marine

DESIGN DETAILS	
Auto self priming, centrifugal s 2 vane semi open impeller	ingle stage, end suction,
Suction Flange	150mm / 6"
Delivery Flange	150mm / 6"
Solids Handling	77mm / 3.03"
Maximum Head	60m / 1971ft
Maximum Flow	173L/sec / 2,742 USgal/min
Engine Type	Perkins 1104D-44TA
Engine Adaptor	SAE #4
Shaft Diameter	40mm / 1.57"
Fuel Rate @ BEP 2,000rpm	12.3L/hr / 0.05 USgal/min *
Fuel Rate @ BEP 1,600rpm	6.6L/hr / 0.03 USgal/min *
Fuel Tank Capacity	345L / 91 USgal

MATERIALS OF						
CONSTRUCTION		AUSTRALIA		AMERICAS		
STANDARDS	MATERIAL	GRADE	AS	GRADE	ASTM	
Tee Piece	SG Iron	400/12	1831	65-45-12	A536	
Pump Casing (Volute)	SG Iron	400/12	1831	65-45-12	A536	
Front Wear Plate	Stainless	316/H6B	2074	CF8M	A351	
Impeller	Stainless	316/H6B	2074	CF8M	A351	
 Rear Wear Plate	Stainless	316/H6B	2074	CF8M	A351	
Pump Shaft	Stainless	431	2074	98b-431	A276	
 Bearing Bracket	SG Iron	400/12	1831	65-45-12	A536	
Bearing Covers	SG Iron	400/12	1831	65-45-12	A536	
Mechanical Seal	Multi spring b with silicon ca faces in self-c	arbide/silicon	carbide	mechanical	,	

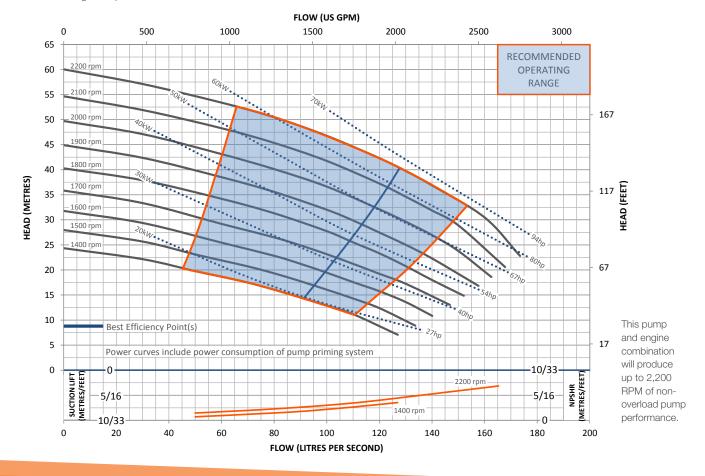
ACOUSTIC RANGE (AR) INCLUSIONS

- Acoustic canopy for quiet operation, lined with water-resistant and fire-retardant acoustic foam, and complete with an externally mounted emergency stop button.
- Galvanised stackable exoskeleton, allows stacking of two units. Frame is removed when mounting pumpset on trailer.
- Manual diesel fuel fill (lockable).
- Pump and engine control panel with emergency stop as standard.
- Heavy duty battery.
- Externally accessible control panel, Vacuum (suction inlet) and Pressure (discharge outlet) gauges.
- Pump operating range sign for optimum pump life and reliability.
- Recessed fire extinguisher pocket

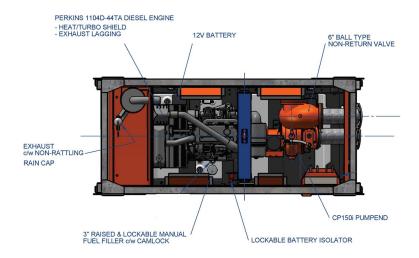
OPTIONAL EXTRAS

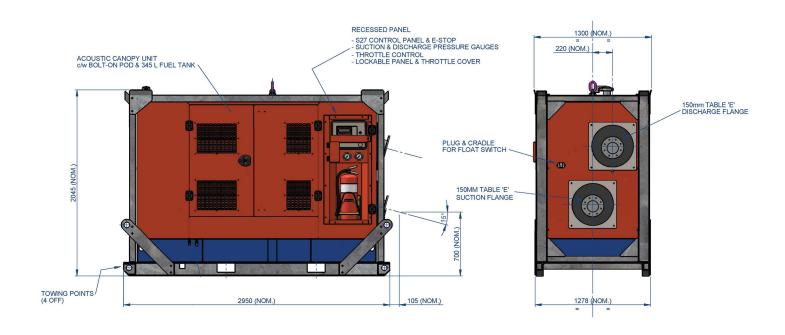
Please contact us to discuss these options:

- Additional operational, mobility and safety extras such as: suction and discharge couplings, strainers, battery isolators, sleds and trailers. These can all be selected and fitted to our Acoustic Range (AR) pump
- Our AR build configuration uses Perkins diesel engines, however, alternative engine brands are available upon request.
- Other pump materials of construction are also available upon request: full 316 stainless steel, CD4MCU, chromium steel, SAF 2205 and SAF



^{*}Based on standard engine brake specific fuel consumption. **Average measurement over 30 seconds in an open, non reflective envirnoment





WEIGHT INC. FRAME	DRY: 2,355 kg	(5,192 lb)	WET: 2,650 kg	(5,842 lb)
WEIGHT EXC. FRAME	DRY: 1,920 kg	(4,233 lb)	WET: 2,220 kg	(4,894 lb)

TRAILER MOUNTING DETAILS **AVAILABLE UPON REQUEST**

^{*} Based on standard engine brake specific fuel consumption.
**Average measurement over 30 seconds in an open, non reflective envirnoment