ALLIGHTSYKES

SYKES

PUMP SPECIFICATION SHEET

Sykes HH130-465-PR Perkins 1106D-E70TA 186kW

SYKES

Built Built Tough

SYKES

HIGH HEAD PR

HEAVY DUTY

Automatic selfpriming single stage end suction pump

SOLIDS HANDLING

Large solids capacity while maintaining hydraulic efficiencies



Stainless steel 316 (CF8M) internals as standard.

SYKES



Mining

Rental Oil & Gas

DESIGN DETAILS Auto self priming, centrifugal single stage, end suction, 3 vane semi open impeller		MATERIALS OF CONSTRUCTION	CONSTRUCTION		AUSTRALIA		AMERICAS	
		STANDARDS Tee Piece	MATERIAL SG Iron	GRADE 400/12	AS 1831	GRADE 65-45-12	ASTM A536	
Suction Flange	150mm / 6"	Front Adaptor Plate	SG Iron	400/12	1831	65-45-12	A536	
Delivery Flange	150mm / 6"	Pump Casing (Volute)	SG Iron	400/12	1831	65-45-12	A536	
Solids Handling	29mm / 1.14"	Front Wear Plate	Stainless	316/H6B	2074	CF8M	A351	
Maximum Head	147m / 482ft	Impeller	Stainless	316/H6B	2074	CF8M	A351	
Maximum Flow	88L/sec / 1,395 USgal/min	Rear Wear Plate	Stainless	316/H6B	2074	CF8M	A351	
Engine Type	Perkins 1106D-E70TA 186kW	Rear Adaptor Plate	SG Iron	400/12	1831	65-45-12	A536	
Engine Adaptor	SAE #3	Pump Shaft	Stainless	431	2074	98b-431	A276	
Shaft Diameter	50mm / 1.97"	Bearing Bracket	SG Iron	400/12	1831	65-45-12	A536	
Fuel Rate @ BEP 2,000rpm	33.3L/hr / 0.15 USgal/min *	Bearing Covers	SG Iron	400/12	1831	65-45-12	A536	
Fuel Rate @ BEP 1,600rpm	15.8L/hr / 0.07 USgal/min *	Mechanical Seal	1 0	g balanced mechanical seal assembly				
Fuel Tank Capacity	900L / 198 USgal			vith silicon carbide/silicon carbide mechanical seal aces in self-contained oil reservoir.				

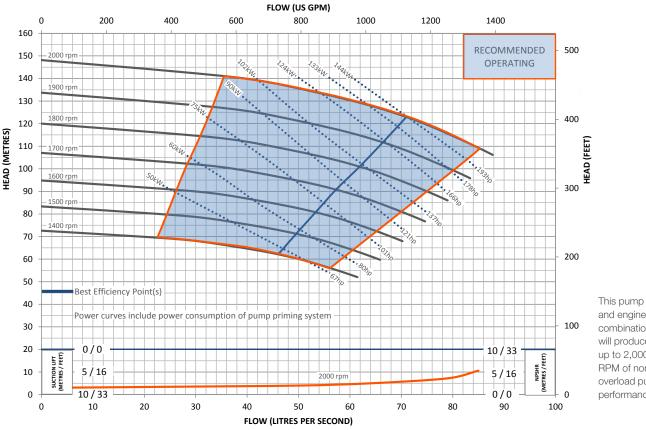
PREMIUM RANGE (PR) INCLUSIONS

- Structural Steel base.
- Galvanised steel, two-point lifting frame complete with engine canopy.
- Manual diesel fuel fill (lockable).
- Pump and engine control panel with emergency stop as standard.
- Heavy duty battery with battery box enclosure.
- Vacuum (suction inlet) and Pressure (discharge outlet) gauges.
- Pump operating range sign for optimum pump life and reliability.
- Galvanised steel sled, complete with tyne pockets and tie down points for transportation.
- Safety inclusions such as heat shields, work lights, lockable battery isolator and fire extinguisher.
- Rear discharge pipe work, complete with geared butterfly valve.

OPTIONAL EXTRAS

Please contact us to discuss these options:

- Additional operational, mobility and safety extras such as: suction and discharge couplings, strainers, double skin fuel tanks and trailers. These can all be selected and fitted to our Premium Range (PR) pump units.
- Our PR build configuration uses Perkins diesel engines, however, alternative engine brands are available upon request.
- Other pump materials of construction are also available upon request: full 316 stainless steel, CD4MCU, chromium steel, SAF 2205 and SAF 2507.

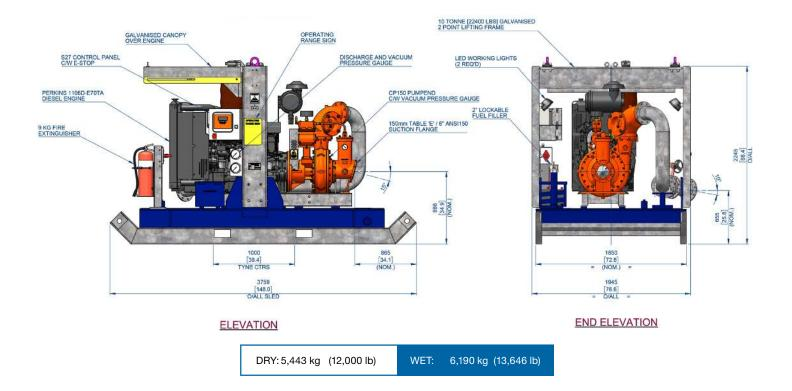


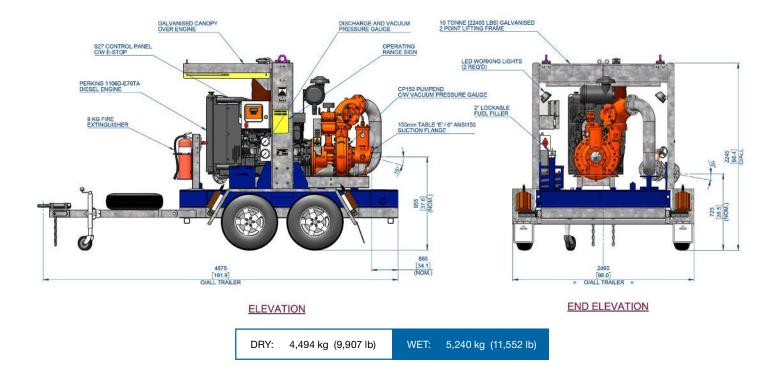
and engine combination will produce up to 2,000 RPM of nonoverload pump performance.

* Based on standard engine brake specific fuel consumption.

Final weight and dimensions will depend on completed specifications and options, subject to manufacturing tolerances. All the information in this document is substantially correct at the time of creation and may be altered at the manufacturer's sole discretion. Any quotes and related material provided supersedes the contents hereof.

allightsykes.com





allightsykes.com

* Based on standard engine brake specific fuel consumption.

Final weight and dimensions will depend on completed specifications and options, subject to manufacturing tolerances. All the information in this document is substantially correct at the time of creation and may be altered at the manufacturer's sole discretion. Any quotes and related material provided supersedes the contents hereof.